

SA102: Be a Domino Detective: Tackling Your Toughest Performance Issues

Kim Greene | Kim Greene Consulting, Inc. | President kim@kimgreene.com 507-367-2888 Skype/Twitter: iSeriesDomino



Kim Greene - Introduction

Owner of Kim Greene Consulting, Inc.

Extensive IBM i and Lotus Domino background

Services offered include:

- System and application performance optimization
- Administration
- Upgrades
- Troubleshooting
- Health, performance, security, etc. checks
- Migrations
- Custom development
- Enterprise integration

Blog: www.bleedyellow.com/blogs/dominodiva Twitter: iSeriesDomino



Agenda

Identifying the problem

Resources – what to look for

Critical detective tools

Alleviating bottlenecks

Example time!!



What is the issue?

- How does the problem manifest itself?
- What does the problem look like?
- What are indicators there is a problem?
- What is state of normalcy for:
 - CPU utilization
 - Disk I/O rates
 - Network bandwidth
 - Transactions per minute / hour
 - Client or web response times



Identifying The Problem

Is it repeatable?

- Need ability to collect data to resolve the issue
- The process of resolution is iterative

Perceived or real?

Performance data collection <u>BEFORE</u> problems occur is critical!

Certain users? Specific locations?

- How pervasive is the problem?
 - Which locations or groups are having performance issues?
- What is the pattern of slowness?
 - Daily
 - Hourly
 - Types of interfaces / connections








Identifying The Problem

Where is the issue coming from?

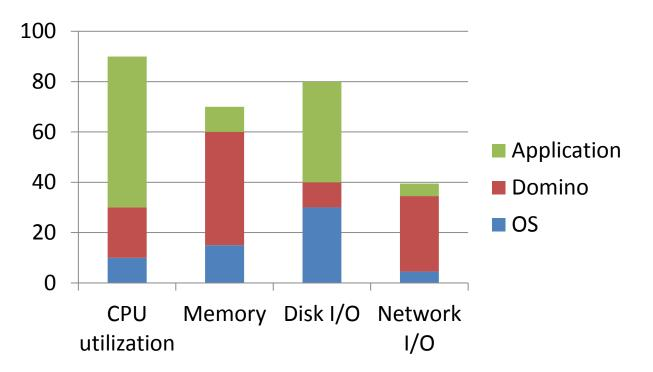
- A resource
- Or resource management



Identifying The Problem

Critical to use a layered approach to individual resources and management of resources to isolate performance issues

– What is the impact of each of these on the other?





Is it a throughput or bandwidth issue?

- Throughput
 - Constrained by ability to use a resource
 - A resource management issue
 - Tend to characterize OS or Domino / application issues
- Bandwidth
 - Constrained by not having enough resources
 - Tend to characterize resource issues

It may be a combination of the two



Agenda

Identifying the problem

Resources – what to look for

Critical detective tools

Alleviating bottlenecks

Example time!!

CPU

Typically an issue of over or under consumption

How many CPUs are assigned?

- Partial processors be cause for concern

How configured?

- Physical system
- LPAR
- VM

What other work is running on the server / LPAR / VM?

Managed via:

- Hardware
- Operating system
- Domino





CPU Too High

Finding the problem

Need to look at each component

Hardware	Operating System	Domino Server
Number of CPUs per system / LPAR / VM	How many applications are running? Which operating system functions are really needed? Run priority of jobs / tasks	Number of Domino servers Which tasks are consuming CPU? How many agents? Full text indexing? Temporary indexes being built?

CPU Very Low

What is the issue?

Need to look at each component

Hardware	Operating System	Domino Server
High paging / faulting	High paging / faulting	Semaphore locks
High disk I/O	Run priority of jobs / tasks	Not enough threads

Need to look at system as a whole to hone in where bottleneck is

Resource management issue

Memory

Critical for optimal performance

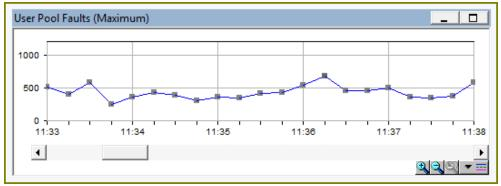
High paging and faulting can dramatically impact performance of Domino

Hardware	Operating System	Domino
Not enough memory? Problem with memory chips?	Too much disk fragmentation? Proper amount of memory for OS and applications?	Large indexes? Applications with memory leaks? Caches and buffers set properly?

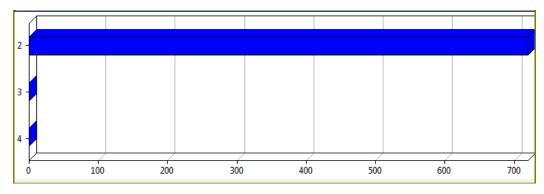
Memory

Important to look at system level and Domino level

– IBM i example



 Drilling down further we see the memory pool involved is where all of the Domino servers are running





All aspects of disk I/O need to be examined

Assess Domino and the operating system's impact to disk performance

Hardware	Operating System	Domino
Not enough disk space Not enough disks units Slow disk access times Raid or mirroring? SAN or DAS?	Too much disk fragmentation? Not enough free space?	Too much disk fragmentation? High paging / faulting impacting I/O? Semaphore timeouts?

Disk

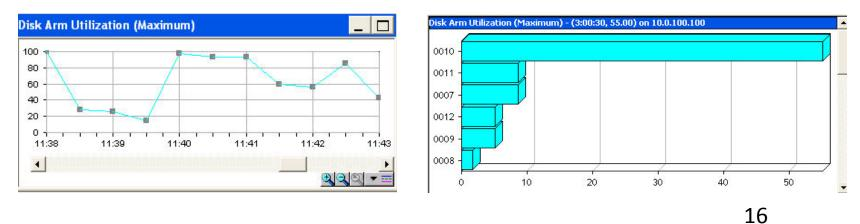
The impact of uneven disk I/O

Disk utilization was great, customer was running out of disk space

UGUST 15-17, 2012



After addition of 3 much larger drives



Disk Defragmentation – Are You Affected?

Monitor split I/O per second



- Ratio for which I/Os to disk are split into more than one I/O
- If split I/Os > 10% of total I/O = PROBLEM!!

1	2		3	4	5	6	Free space		
1			3	4	5	6	Free space		
1	7		3	4	5	6	Free space		
1	7	8	3	4	5	6	Free space		
1	7	8	3	4	5	6	7 extent Free space		

Ensure operating system I/O is good before focusing on Domino I/O

Network

One of the most difficult areas to analyze

Need to check many things:

- Server configuration
- DNS configuration and availability
- Firewall configuration
- Host files (if being used)
- Connection documents

Network retransmissions are cause for concerns

- Typically find to be an issue for users in specific locations


Avoid ARP storms

- Ensure each NIC has its own route
- Prevent intelligent switches from dynamically generating route tables



Patterns, Patterns, Patterns

It's all about the patterns ...





Agenda

Identifying the problem

Resources – what to look for

Critical detective tools

Alleviating bottlenecks

Example time!!



Critical Detective Tools

- System statistics
- **Domino statistics**
- DDM
- NSDs
- Memory dumps
- Semaphore debug
- Call stacks
- Activity logging
- Web application tools



System Statistics

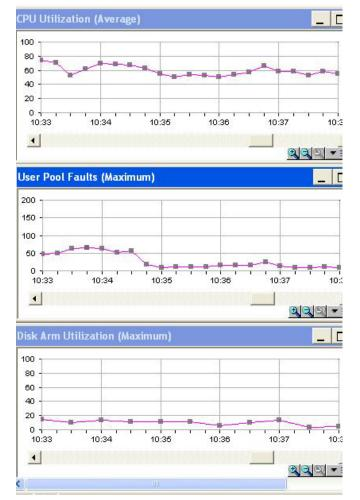
Need tool to gather statistics for system as a whole

Capture statistics on:

- CPU
- Memory
- Disk I/O
- Network I/O

Some examples

- Perfmon
- Perfpmr
- nmon
- vmstat
- Performance navigator
- iostat
- netstat



UGUST 15-17, 2012

Domino Statistics

Great starting point when debugging performance issues

- Statistics collection
 - Stats and Collect tasks
- Sh stat

Be sure to collect platform statistics too!!

Critical areas of focus:

- Domino memory management
- Cache sizes
 - Group cache
 - Name lookup cache
 - Database cache
- Transaction rates

- HTTP statistics
- Mail statistics
- Cluster and replication statistics
- Queue depths
- Full text indexing

Domino Domain Monitoring (DDM)

Great for determining where to focus within Domino applications

- Probe type = Application Code
- Probe subtypes
 - Agents behind schedule
 - Agents evaluated by CPU usage
 - Agents evaluated by memory usage
 - Long running agents
- Processes to probe = AMGR or HTTP
- Embedded probes can be used to instrument code

The NSD

Provides snapshot of what's happening on the server when taken:

- System activity
- Statistics
- Configuration
- Open databases and documents
- Stack dumps
 - Shows routines or functions called for each thread in a process
- Memcheck
 - Shows how memory is being used
 - System memory, handle, network, in-use database structures, files usage
- Other important sections
 - Resource usage summary
 - NSF DB-cache



Memory Dumps

Provides details on memory contents

Find out where memory is allocated from a Domino perspective

Pool allocations by process ID

*** Dump of Pools for ProcessID 00000229 (HTTP) largest ---- Pool Allocations ---- Free List Iterations pool addr size used free total skip search failure success frees total alloc free created 1 D691E7024101BEC014648K 13911K 94% 71K 141179 116 141063 26 141037 139160 1757014 800200 956814 2 FA83CEBEA3002000 14648K 6464K 44% 0b 35755 0 35755 0 35755 35175 403963 171251 232712 05/04/2009 09:31:22 3 process private memory pools 28 MB total pools size 19 MB total pools used 69.55% pool utilization

Can be helpful to determine bottlenecks and memory leaks

Memcheck

- Good to use in combination with memory dumps
- Provide details on Java memory utilization
- Usage summary and top 10 sections are key

MEMCHECK

Notes memory usage summary

<@@	Not	tes N	lemory ->	Usage Summ	ary -> Share	ed Memory Stats	: :: (Sha	red) (Time 16:26:20) @@>
TYPE	: C	ount	SIZE A	ALLOC FREE	E FRAG O	VERHEAD %used	l %free	2
Static-DP0	DOL:	49	496194304	4 472697000	23439088	0 114034	95%	4%
VPOOL	:	82	5002704	486884	4295456	0 222108	9%	85%
POOL	:	93	5377312	2124984	2778016	0 479224	39%	51%
Overall	:	49	496194304	465623528	30512560	0 815366	93%	6%

Top 10 memory block usage

<@@ ------ Notes Memory -> Usage Summary -> Top 10 Memory Block Usage -> Memhandles By Size :: (Shared) (Time 16:26:20) ----- @@> Type TotalSize Count Typename

0x82cd	417243136	106 BLK_UBMBUFFER
0x82cc	8140800	106 BLK_UBMBCB
0x8252	4194322	4 BLK_NSF_POOL
0x8a05	3000000	1 BLK_NET_SESSION_TABLE
0x8439	2919518	313 BLK_BPOOL_PERPROCESS_INFO
0x834a	2621442	3 BLK_GB_CACHE
0x841c	2004708	116 BLK_VARRAY_CHUNK
0x826d	1048576	1 BLK_NSF_DIRMANPOOL
0x8252	1048576	1 BLK_NSF_POOL
x8311	1048576	1 BLK_NIF_POOL

Semaphore Debug

Semaphore defined

 Software switch that ensures the synchronization of execution of tasks to ensure one process has completed before another begins

Semaphore timeout

- Occurs when a resource has been locked for too long
 - By default, this is 30 seconds
- Enable semaphore debug to determine root cause of problem
 - DEBUG_THREADID=1
 - Helpful to identify process or thread holding a semaphore
 - DEBUG_CAPTURE_TIMEOUT=1
 - DEBUG_SHOW_TIMEOUT=1
 - DEBUG_SEM_TIMEOUT=X
- Use to specify how long a semaphore must timeout before being reported What to look for
 - Slow processes
 - Databases with long locks

Call Stacks

Critical tool for understanding what is happening in a thread Use when suspect hidden bottleneck

Lib Name	Pgm Name	Mod Name	Statement	Procedure Name
QSYS	QLESPI	QLECRTTH C	000000017 L	E_Create_Thread2FP12crtth_parm_t
QSYS	QPOWPINT	QPOWSPTHR	000000019	pthread_create_part2
QDOMIN070	3 LIBNOTES	THREAD	000000018	ThreadWrapper
QDOMIN070	3 LIBNOTES	NLTHREAD	000000023	NAMELookupThread
QDOMIN070	3 LIBNOTES	OSSEM	000000009	OSWaitEvent
QDOMIN070	3 LIBNOTES	OSSEM	000000025	WaitOnNativeSemaphore
QDOMIN070	3 LIBNOTES	OSSEM	000000017	WaitForThreadSem
QSYS	QPOWPTHR	QPOWCOND	000000049	pthread_cond_wait
QSYS	QPOWPINT	QPOWSCOND	000000086	wait20Qp0wPthreadConditionFP7Qp0wTcbP9Qp0wMutex

Activity Logging

Records user activity by:

- Person
- Database
- Access protocol

Great for debugging performance slowdowns and CPU spikes

- Activity recorded allows determination if:
 - Specific application caused CPU spike or performance slowdown
 - Spike in user activity is cause of CPU spike or performance slowdown
- A great way to:
 - Compare workloads across servers
 - Compare user activity over time

Web Application Tools

tell http show thread state

- Determine what forms, views or agents are associated with HTTP requests
- Example usage
 - Agents
 - Is it an issue with agent concurrency?
 - Forms
 - What type of lookups are being done?
 - Lookup source can have dramatic impact on performance
 - » Profile document lookup compared to pulled from view in external database
 - Views
 - Which views are being used?
 - How large are the views?
 - How frequently should a view be updated?
 - What is the view update setting?
 - Is enough memory available for the view
 - Need 2 times the view size for optimal view rebuild time



Agenda

Identifying the problem

Resources – what to look for

Critical detective tools

Alleviating bottlenecks

Example time!!

Alleviating Bottlenecks

Critical things to remember:

- Relieving bottleneck in one area, may cause new bottleneck to appear
- Resolution of an issue may be dependent on what appears to be a totally unrelated area
- It's an iterative process



Number of worker threads and concurrent thread processing

- Server threads
 - Number of servers threads available for processing
 - Server.Users.Peak
 - Server.WorkThreads
 - » Need sufficient threads for number of users
 - Default size: Server_Pool_Tasks * # of NRPC ports
- Server_Max_Concurrent_Trans
 - Controls number of threads allowed to execute at the same time
 - Default size: 20
- Server_Pool_Tasks
 - Controls number of threads in IOCP thread pool
 - Check these statistics:
 - Server.ConcurrentTasks
 - Server.ConcurrentTasks.Waiting
 - » Should be no waiting
 - Default size: Server_Max_Concurrent_Trans * 2





Unified Buffer Manager

- Critical Domino buffer pool, buffers data between disk and the NIF
- Statistics to watch:
 - Database.Database.BufferPool.Maximum.Megabytes
 - Database.Database.BufferPool.Peak.Megabytes
 - Database.Database.BufferPool.PercentReadsInBuffer
 - >= 95% is desired
 - < 90% is issue</p>
- Modify via:
 - NSB_BUFFER_POOL_SIZE_MB=xxx



Database Cache

- Where Domino stores information about databases being accessed
- Allows Domino to read database information from cache rather than physical disk
- Statistics to watch:
 - Database.DbCache.CurrentEntries
 - Database.DbCache.HighWaterMark
 - Database.DbCache.MaxEntries
 - Database.DbCache.OvercrowdingRejections
 - Should be 0 on a healthy server
- Modify via:
 - NSF_DbCache_Maxentries=xxx



Agent manager settings

- Max concurrent agents
- Max LotusScript/Java execution time

Daytime Parameters	
Start time:	08:00 AM
End time:	08:00 PM
Max concurrent agents:	4
Max LotusScript/Java execution time:	60 minutes
Note: The following setting only applies to servers running R4.6 and earlier	
May 0/ hugy hafara dalay	E0

Max % busy before delay: 50

Nighttime Parameters	
Start time:	08:00 PM
End time:	08:00 AM
Max concurrent agents:	10
Max LotusScript/Java execution time:	300 minutes
Note: The following setting only applies to servers running R4.6 and earlier	
Max % busy before delay:	70



Web agent settings

- Run web agents and web services concurrently?
 - Set to 'Disabled' by default
 - Can dramatically impact web applications

Web Agents and Web Services	
Run web agents and web services concurrently?	Disabled
Web agent and web services timeout:	0 seconds

Number of HTTP threads

- Http.PeakConnections
- Http.Workers

Basics Security Ports Server Tasks Internet Protocols
HTTP Domino Web Engine DIIOP LDAP
Basics
Number active threads: 40



Agenda

Identifying the problem

Resources – what to look for

Critical detective tools

Alleviating bottlenecks

Example time!!

Example 1

Scenario

- New IBM i LPAR
- Three new Domino servers running in the LPAR
- Very slow performance on all 3 Domino servers
 - All types of operations were slow
 - Opening databases, sending emails, working with applications, ...

Detective steps

- Checked CPU utilization
 - Less than 10%
- Checked memory utilization
 - Very low faulting rates
- Checked disk utilization
 - Less than 5%
- Checked network
 - Response times as expected
- Checked Domino statistics
 - Nothing stood out

Example 1 (cont'd)

What we know

- There are ample hardware resources available
- But they're not being used!
- Domino through put is bottlenecked
- What would cause that??

Next steps

- Checked number of threads available for processing in memory pool Domino was running in
 - BINGO!!
 - Not enough threads with default settings

Resolution

- Increased number of threads
- Domino performance increased dramatically
- CPU utilization increased

Example 2

Initial scenario

- Recent upgrade of operating system (V5R4 -> V6R1)
- Recent upgrade of Domino (7.0.3 -> 8.5.2)
- Core application slow
- End users complaining about response times

Detective steps

- Analyzed server performance (CPU, memory, disk)
 - No bottlenecks found
- Analyzed notes.ini file
 - Found 'PercentAvailSysResources' set on server
 - Obsolete in Domino 8.x

Next steps

- Removed 'PercentAvailSysResources'
- Restarted Domino server
 - Performance improves, Domino is utilizing memory much better

Example 2 (cont'd)

Scenario after initial tuning

- Performance great majority of time
- Intermittent poor response times

Detective steps

- Ensured system performance monitor still active
- Enabled semaphore debug
- Enabled Domino statistic collection
- Analyzed system performance data
- Analyzed semaphore debug
- Analyzed Domino statistics
- Analyzed call stacks while performance issue occurred again

Example 2 (cont'd)

What we know

- Large number of semaphore timeouts reported on the Domino server console
- Number of active threads for HTTP task spikes from average of 25 threads to maximum of 512 threads
- Faulting in Domino memory pool spikes when problem occurs
- Server appears to be choking itself spending more time trying to check to see if it can now take its turn to process a request than performing actual work
- Accesses to the Agent log database causing semaphore timeouts

Resolution

- Reduced size of Agent log database
- Reduced number of HTTP threads to 100
- Moved ODBC connection processing jobs (QSQSRVR) to separate memory pool
- Overall throughput improved dramatically
- No server performance complaints
- HTTP requests average 55 ms (previously were 150 ms)

Example 3

Scenario

- Taking 3-4 seconds to tab from field to field in application

Detective steps

- Enable client_clock=1
- Analyze output

584-150 [584]) OPEN_NOTE(REP86257959:00A51F20-NT00000796,00400000): 828 ms. [48+64376=64424] (585-150 [585]) READ_ENTRIES(REP86257959:00A51F20-NT00000796): 1062 ms. [76+55104=55180] (586-152 [586]) DB_MODIFIED_TIME: 78 ms. [14+68=82] (587-152 [587]) OPEN_NOTE(REP86257959:00A51F20-NT00000796,00400000): 813 ms. [48+64376=64424] (588-152 [588]) READ_ENTRIES(REP86257959:00A51F20-NT00000796): 844 ms. [76+55104=55180] (589-153 [589]) DB_MODIFIED_TIME: 78 ms. [14+68=82] (590-153 [590]) OPEN_NOTE(REP86257959:00A51F20-NT00000796,00400000): 828 ms. [48+64376=64424] (591-154 [591]) READ_ENTRIES(REP86257959:00A51F20-NT00000796): 812 ms. [76+55104=55180] (592-155 [592]) DB_MODIFIED_TIME: 109 ms. [14+68=82]

– See a pattern here??

Example 3 (cont'd)

What we know

Same database is being opened and read from over and over
584-150 [584]) OPEN_NOTE(REP86257959:00A51F20-NT00000796,00400000): 828 ms. [48+64376=64424]
(585-150 [585]) READ_ENTRIES(REP86257959:00A51F20-NT00000796): 1062 ms. [76+55104=55180

Next steps

- Analyze form design
- What we know
 - Found computed field doing lookup
 - Found form property "Automatically refresh fields" set on form

Resolution

- Changed form property
- Changed view involved in lookup to not rebuild more than once an hour
- Dramatically improved performance



Questions

